

Test & Measurement

Crafted for optimum durability, reliability and functionality, our line of test and measurement equipment is engineered with the user in mind. Designed for, and by electricians, our electrical testers provide the latest in innovative, time-saving features that professionals require.

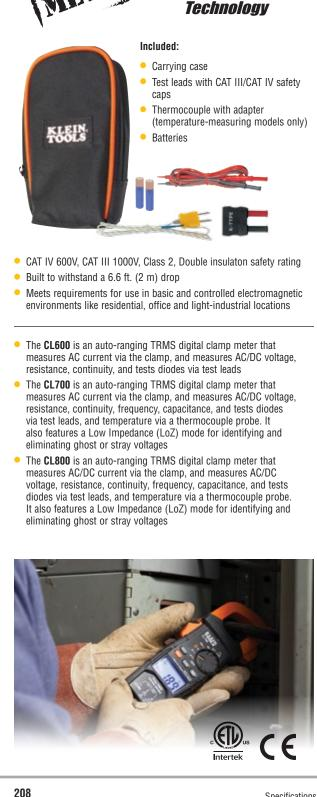
For Professionals... Since 1857 ™



<u>a a a</u>

Tough Digital Clamp Meters

True RMS Measurement



(
Fea	tures	CL600	CL700	CL800
	Drop Protection	6.6 ft. (2 m)	6.6 ft. (2 m)	6.6 ft. (2 m)
	Ingress Protection	IP40	IP40	IP40
	Safety	CAT IV 600V	CAT IV 600V	CAT IV 600V
Ĩ	AC Voltage (Volts)	1000V	1000V	1000V
V	DC Voltage (Volts)	1000V	1000V	1000V
Â	AC Current (Amps)	600A	600A	600A
Ā	DC Current (Amps)	_	-	600A
Ω	Ohms (Resistance)	60MΩ	60MΩ	60ΜΩ
mV	AC Millivolts	-	—	-
mV	DC Millivolts	•	•	•
TRMS	True RMS	•	٠	•
•)))	Audible Continuity	•	•	•
-¥-	Backlight	•	•	•
°F °C	Temperature	_	-14° – 1000°F (-26° – 538°C)	-14° – 1000°F (-26° – 538°C)
LOW Z	Low Impedance	_	٠	•
NCV	Non-Contact Voltage Testing	•	٠	•
AUTO	Auto Ranging	•	٠	•
RANGE	Range Hold	•	٠	•
HOLD	Data Hold	•	٠	•
►	Diode Test	•	٠	•
46	Capacitance Test	_	6000 μF	6000 µF
Hz %	Frequency / Duty Cycle	_	1Hz – 500 KHz	1Hz – 500 KHz
MAX/ Min	Max / Min	•	•	•
	Magnetic Mount	Available As Accessory	Available As Accessory	Available As Accessory
	Worklight	_	_	•
APO	Auto-Power Off	•	٠	•
8888 LCD	LCD Display Count	6000	6000	6000

Specifications are subject to change. See page 310 for additional information on warnings.

See warning section on page 208 for important safety information regarding clamp meters 🔬 😨 🚺



NEW

Digital Clamp Meters



- CAT III 600V, Class 2, Double insulation safety rating
- Backlit display for clear readings
- Low battery indicator and easily accessible battery compartment
- Meets requirements for use in basic and controlled electromagnetic environments like residential, office and lightindustrial locations
- Built to withstand a 3.3 ft. (1 m) drop
- The CL110 is an auto-ranging digital clamp meter that measures AC current via the clamp, and AC/DC voltage, resistance and continuity via test leads
- The CL210 is an auto-ranging digital clamp meter that measures AC current via the clamp, AC/DC voltage, resistance and continuity via test leads, and temperature via a thermocouple probe
- The CL310 is an auto-ranging True Root-Mean-Squared (TRMS) digital clamp meter that measures AC current via the clamp, AC/DC voltage, resistance, continuity, frequency, capacitance, and tests diodes via test leads, and temperature via a thermocouple probe



The CL330 is an auto-ranging True Root-Mean-Squared (TRMS) digital clamp meter that measures AC current via the clamp, AC/DC voltage, resistance, continuity, frequency, capacitance, and tests diodes via test-leads, and temperature via a thermocouple probe. It features a super bright high visibility dual-line OLED display screen that optimizes viewability in dark or bright environments and when viewed at indirect angles



IRAA 1888 8888 100 **Features** CL110 CL210 CL310 CL330 **Drop Protection** 3.3 ft. (1 m) 3.3 ft. (1 m) 3.3 ft. (1 m) 3.3 ft. (1 m) -Ingress Protection Safety CAT III 600V CAT III 600V CAT III 600V CAT III 600V AC Voltage (Volts) ĩ 600V 600V 600V 600V V DC Voltage (Volts) 600V 600V 600V 600V Â AC Current (Amps) 400A 400A 400A 400A DC Current (Amps) _ _ _ Α $|\Omega|$ Ohms (Resistance) 20MΩ 20MΩ 40MΩ 40MΩ AC Millivolts mV • • mV DC Millivolts TRMS True RMS . _ _ •))) Audible Continuity . . • **-`∳**-Backlight • • -40° – 1832°F -40° – 1832°F -40° - 1832°F °F °C Temperature _ (-40° - 1000°C) (-40° - 1000°C) (-40° - 1000°C) LOW Z Low Impedance Non-Contact NCV _ Voltage Testing AUTO Auto Ranging • • • . RANGE Range Hold • • • HOLD Data Hold • • • Diode Test • • Capacitance Test 4000 µF 4000 µF _ _ Ηz % Frequency / Duty Cycle 10Hz - 1MHz 10Hz – 1MHz MAX Max / Min MAX only MAX only • C: Magnetic Mount **-**Worklight _ APO Auto-Power Off • • • • 8888 LCD LCD Display Count 2000 2000 4000 **OLED** Display Count 4000 _ _ _ Bar Graph linni _



Specifications are subject to change. See page 310 for additional information on warnings.

See warning section on page 208 for important safety information regarding clamp meters



Clamp Meters

Clamp Meter Specifications

Cat. No.	Safety Rating	Batteries	Jaw Size	Height	Width	Depth	Weight	Included Accessories
CL110	CAT III 600V	3 x AAA	1-1/8" (28.6 mm)	8-45/64" (221.1 mm)	3-1/64" (76.6 mm)	1-39/64" (40.9 mm)	10.1 oz. (286 g)	Carrying Case, 41" (1041.4 mm) Test Leads and Batteries
CL210	CAT III 600V	3 x AAA	1-1/8" (28.6 mm)	8-45/64" (221.1 mm)	3-1/64" (76.6 mm)	1-39/64" (40.9 mm)	10.1 oz. (286 g)	Carrying Case, 41" (1041.4 mm) Test Leads, Thermocouple with Adapter, and Batteries
CL310	CAT III 600V	3 x AAA	1-1/8" (28.6 mm)	8-45/64" (221.1 mm)	3-1/64" (76.6 mm)	1-39/64" (40.9 mm)	10.1 oz. (286 g)	Carrying Case, 41" (1041.4 mm) Test Leads, Thermocouple with Adapter, and Batteries
CL330 NEW!	CATIII 600V, Class 2, Double insulation	3 x AAA	1-1/8" (28.6 mm)	8-21/32" (219.9 mm)	3-1/32" (77.0 mm)	1-39/64" (40.9 mm)	9.9 oz. (281 g)	Pouch, 41" (1041.4 mm) Test Leads, Thermocouple, and Batteries
CL600	CAT IV 600V	2 x AAA	1-3/8" (34.9 mm)	9-3/32" (231.0 mm)	3-13/16" (96.8 mm)	1-35/64" (39.3 mm)	11.8 oz. (335 g)	Carrying Case, 41" (1041.4 mm) Test Leads and Batteries
CL700	CAT IV 600V	2 x AAA	1-3/8" (34.9 mm)	9-3/32" (231.0 mm)	3-13/16" (96.8 mm)	1-35/64" (39.3 mm)	11.8 oz. (335 g)	Carrying Case, Test Leads, Thermocouple with Adapter, and Batteries
CL800	CAT IV 600V	2 x AAA	1-3/8" (34.9 mm)	9-3/32" (231.0 mm)	3-13/16" (96.8 mm)	1-35/64" (39.3 mm)	12.5 oz. (354 g)	Carrying Case, 41" (1041.4 mm) Test Leads, Thermocouple with Adapter, and Batteries

Electrical Maintenance & Test Kit

- Cat. No. RT210 detects the most common wiring problems in standard and GFCI receptacles including open ground, reverse polarity, open hot, open neutral, and hot/ground reversed
- Cat. No. 69409 Line splitter 10x allows the measuring of current draw up to 15A without splitting the load's power cord
- Cat. No. CL110 has CAT III 600V, Class 2, Double insulation safety rating and features a backlit display for clear readings
- RT210 withstands a 6.6 ft. (2 m)
- Includes a carrying case, test leads and batteries





Cat. No. Kit Contains CL110KIT

Т						15.1 oz. (428 g)
	Cat. No.	Batteries	Height	Width	Depth	
	CL110	3 x AAA	8-45/64" (221.1 mm)	3-1/64" (76.6 mm)	1-39/64" (40.9 mm)	_
	RT210	N/A	2-7/8" (73.0 mm)	1-7/8" (47.6 mm)	1-5/8" (41.3 mm)	_
	69409	N/A	4-43/64" (118.7 mm)	2-9/32" (57.9 mm)	1" (25.4 mm)	_
			ions see individual pro 10 - page 215, 69409			-

∆WARNINGS:

To ensure safe operation and service of the tester, follow these instructions. Failure to observe these warnings can result in severe injury or death.

- Before each use, verify meter operation by measuring a known voltage or current.
- · Never use the meter on a circuit with voltages that exceed the category based rating of this meter.
- Do not use the meter during electrical storms or in wet weather.
- Do not use the meter or test leads if they appear to be damaged.
- · Ensure meter leads are fully seated, and keep fingers away from the metal probe contacts when making measurements.
- · Do not open the meter to replace batteries while the probes are connected.
- Use caution when working with voltages above 60V DC, or 25V AC RMS. Such voltages pose a shock hazard.
- To avoid false readings that can lead to electrical shock, replace batteries if a low battery indicator appears.
- Unless measuring voltage or current, shut off and lock out power before measuring resistance or capacitance.
- · Always adhere to local and national safety codes. Use individual protective equipment to prevent shock and arc blast injury where hazardous live conductors are exposed.



CL110KIT



Specialty Clamp Meters

1000A AC/DC TRMS Clamp Meter (CL2500)

- Extra wide jaw opening accommodates a greater measuring area
- True RMS accurate readings for all signals
- Worklight in jaw area



200A AC Fork Meter (CL3200)

- Extra large jaw opening accepts 3/0 wire
- Short jaw depth for increased access in tight spaces
- Worklight by jaw illuminates work space



Feat	ures	CL2500 1000A AC/DC	CL3200 200A AC Fork Meter
	Drop Protection	3.3 ft. (1 m)	3.3 ft. (1 m)
E/	Ingress Protection	IP42	IP30
	Safety	CAT IV 600V	CAT IV 600V
v v	AC Voltage (Volts)	750A	750A
V	DC Voltage (Volts)	1000V	1000V
Ã	AC Current (Amps)	1000A	200A
Ā	DC Current (Amps)	1000A	_
Ω	Ohms (Resistance)	60MΩ	40MΩ
TRMS	True RMS	٠	-
•)))	Audible Continuity	٠	•
-\ \	Backlight	٠	٠
LOW Z	Low Impedance	_	٠
NCV	Non-Contact Voltage Testing	٠	•
AUTO	Auto Ranging	_	•
RANGE	Range Hold	٠	•
HOLD	Data Hold	٠	•
▶+	Diode Test	٠	_
-16	Capacitance Test	6000µF	_
Hz %	Frequency / Duty Cycle	٠	_
MAX/ Min	Max / Min	٠	_
	Magnetic Mount	٠	٠
	Worklight	٠	٠
APO	Auto-Power Off	٠	٠
lmıl	Bar Graph	٠	٠
8888 LCD	LCD Display Count	6000	4000

Cat. No.	NIST certified	Safety Rating	Batteries	Jaw Size	Height	Width	Depth	Weight	Included Accessories
CL2500	—	CAT IV 600V	2 x AAA	1.97" (50.03 mm)	8.09" (205.48 mm)	2.56" (65.02 mm)	1.38" (35.05 mm)	13.6 oz. (386 g)	Test Leads, Case and Batteries
CL3200	—	CAT IV 600V	2 x AAA	0.63" (16 mm)	7.06" (179.32 mm)	2.56" (65.02 mm)	1.34" (34.03 mm)	7.9 oz. (224 g)	Test Leads, Case and Batteries



Specifications are subject to change. See page 310 for additional information on warnings.

See warning section on page 208 for important safety information regarding clamp meters



Tough Digital Multimeters





Included:

- Carrying case
- Test leads with CAT III/CAT IV safety caps
- Alligator clips
- Thermocouple with adapter
- Batteries



Backlit LCD display screen

KLEIN

- CAT IV 600V safety rating
- Built to withstand a 6.6' (2 m) drop
- For use in basic and controlled electromagnetic environments like residential, office and light-industrial locations
- Low battery indicator and easily accessible battery and fuse replacement compartment
- The **MM600** is an auto-ranging digital multimeter that measures AC/DC voltage, AC/DC current, and resistance. It also measures temperature, capacitance, frequency, duty-cycle, tests diodes and continuity
- The MM700 is an auto-ranging True Root-Mean-Squared (TRMS) digital multimeter that measures AC/DC voltage, AC/DC current, and resistance. It also measures temperature, capacitance, frequency, dutycycle, and tests diodes and continuity



			<u> </u>
Fea	atures	MM600	MM700
	Drop Protection	6.6 ft. (2 m)	6.6 ft. (2 m)
	Ingress Protection	IP42	IP42
$\underline{\mathbb{N}}$	Safety	CAT IV 600V	CAT IV 600V
ĩ	AC Voltage (Volts)	1000V	1000V
V	DC Voltage (Volts)	1000V	1000V
Ã	AC Current (Amps)	10A	10A
Ā	DC Current (Amps)	10A	10A
Ω	Ohms (Resistance)	40ΜΩ	40MΩ
тV	DC Millivolts	•	•
mΆ	AC Milliamps	•	•
mĀ	DC Milliamps	•	•
μÂ	AC Microamps	•	•
μÄ	DC Microamps	•	•
RMS	True RMS	_	•
•)))	Audible Continuity	•	•
¥-	Backlight	•	•
F℃	Temperature	0° – 1000°F (-18° – 538°C)	0° – 1500°F (-18° – 816°C)
.ow Z	Low Impedance	_	•
\UTO	Auto Ranging	•	•
ANGE	Range Hold	•	•
IOLD	Data Hold	•	•
►	Diode Test	•	•
	Capacitance Test	1000 μF	4000 µF
lz %	Frequency / Duty Cycle	1Hz – 500 KHz	1Hz – 500 KHz
NAX/ Min	Max / Min	•	•
.ERJ	Lead Warning	•	•
ml	Bar Graph	_	•
Ę	Magnetic Mount	Available As Accessory	Available As Accessory
1P0	Auto-Power Off	•	•
F EST	Battery Test	_	_
1888 110	LCD Display Count	4000	4000

Specifications are subject to change. See page 310 for additional information on warnings.

212

See warning section on page 212 for important safety information regarding multimeters





Digital Multimeters



Included:

- Test leads with CAT III/CAT IV safety caps
- Thermocouple with adapter (temperature-measuring models only)
- Batteries



- CAT III 600V safety rating
- Built to withstand a 3.3 ft. (1 m) drop
- For use in basic and controlled electromagnetic environments like residential, business and light-industrial locations
- Low battery indicator and easily accessible battery compartment
- The MM300 is a manual-ranging digital multimeter that measures AC/DC voltage, DC current, and resistance. It also tests diodes and continuity, and has a battery test mode
- The MM400 is an auto-ranging digital multimeter that measures AC/DC voltage, AC/DC current, and resistance. It also measures temperature, capacitance, frequency, duty-cycle, and tests diodes and continuity



		0	0.0
Fea	tures	MM300 Manual Ranging	MM400 Auto Ranging
	Drop Protection	3.3 ft. (1 m)	3.3 ft. (1 m)
E/	Ingress Protection	—	_
$\underline{\mathbb{N}}$	Safety	CAT III 600V	CAT III 600V
ĩ	AC Voltage (Volts)	600V	600V
V	DC Voltage (Volts)	600V	600V
Ã	AC Current (Amps)	—	10A
Ā	DC Current (Amps)	10A	10A
Ω	Ohms (Resistance)	20ΜΩ	40ΜΩ
mV	DC Millivolts	•	•
mĂ	AC Milliamps	—	•
mĀ	DC Milliamps	•	•
m A	AC Microamps	—	•
μÄ	DC Microamps	•	•
RMS	True RMS	_	_
•))	Audible Continuity	•	•
÷.	Backlight	_	•
F℃	Temperature	—	0° – 1000°F (-18° – 538°C)
.ow Z	Low Impedance	—	—
UTO	Auto Ranging	_	•
ANGE	Range Hold	—	•
OLD	Data Hold	•	•
	Diode Test	•	•
	Capacitance Test	_	200 µF
lz %	Frequency / Duty Cycle	_	1Hz – 50 KHz
1AX/ Min	Max / Min	_	•
ERd	Lead Warning	_	-
1111 	Bar Graph	_	-
Ę	Magnetic Mount	Available As Accessory	Available As Accessory
AP0	Auto-Power Off	_	•
+ TEST	Battery Test	•	-
160 100	LCD Display Count	2000	4000





Multimeters

Multimeter Specifications

Cat. No.	Safety Rating	Batteries	Height	Width	Depth	Weight	Included Accessories
MM300	CAT III 600V	2 x AAA	6" (152.4 mm)	3-1/6" (77.8 mm)	1-25/32" (45.2 mm)	8.1 oz. (230 g)	Test Leads and Batteries
MM400	CAT III 600V	2 x AAA	6" (152.4 mm)	3-1/6" (77.8 mm)	1-25/32" (45.2 mm)	8.1 oz. (230 g)	Test Leads, Batteries and Thermocouple
MM600	CAT IV 600V	2 x AAA	7" (177.8 mm)	3-35/64" (90.1 mm)	2-3/32" (53.2 mm)	14.4 oz. (408 g)	Carrying Case, Test Leads, Thermocouple, and Batteries
MM700	CAT IV 600V	2 x AAA	7" (177.8 mm)	3-35/64" (90.1 mm)	2-3/32" (53.2 mm)	14.4 oz. (408 g)	Carrying Case, Test Leads, Thermocouple, Batteries, and Alligator Clips

Multimeter Replacement Fuses





Cat. No.	For Use With	Fuse Type
69191	MM1000, MM1300, MM2000, MM2300, MM6000	F 11A/1000V
69192	MM1000, MM1300, MM2000, MM2300, MM6000	F 440mA/1000V
69193	MM100 Fuse Kit	F10A/500V, F250mA/250V
69194	MM200 Fuse Kit	F10A/500V, F400mA/250V
New Test and Measurem	ent Instruments	
69031	MM300	5x20 200MA 600V
69032	MM300, MM400	6x32 10A 600V
69033	MM400	5x20 500MA 600V
69034	MM600, MM700	10x38 10A 1000V
69035	MM600, MM700	6x32 500MA 1000V

Electrical Test Kit

- The MM300 multimeter was developed to withstand daily wear and tear on the job site, and has a safey rating of CAT III 600V, Class 2, Double insulation
- The NCVT-1 has a bright green LED to indicate the red and warning tones sound when voltage is det
- NCVT-1 has a digitally-controlled ON/OFF power b feature to conserve and extend battery life
- Receptacle tester detects wiring configurations an ٠ ground, open hot, open neutral, hot/ground rever of ground, multiple hot wires, or a combination o

Includes visual and audible continuity indicators i

Batteries

2 x AAA

Includes test leads and batteries

Cat. No. Set Contains

Cat. No.

MM300

69149

to indicate the t voltage is detec	tester is working; it ted	changes to				RIGIGIO	
I/OFF power but ery life	tton and auto powe	r-off			di	0-m2	
	indicates correct w d; it does not indica lefects				FUELS		
ty indicators up	<u>_</u>		εCE				
			Weight		Destation	and the second	-
			15.1 oz. (428 g)			KLEIN TOOLS.	
Height	Width	Depth				KLEIN I	
6" (152.4 mm)	3-1/6" (77.8 mm)	1-25/32" (45.2 mm)				-	
1" (05 (mm)	$00/00^{\parallel}(10.0 \text{ mm})$	$00/00^{\parallel}(10.0 \text{ mm})$		-	1000		

NCVT-1 2 x AAA 1" (25.4 mm) 23/32"(18.3 mm) 23/32"(18.3 mm) Receptacle testor N/A 2.75" (69.9 mm) 1.5" (38.1 mm) 1" (25.4 mm) For additional specifications see individual product pages

(MM300 - page 211, NCVT-1 - page 214)

WARNINGS:

To ensure safe operation and service of the tester, follow these instructions. Failure to observe these warnings can result in severe injury or death.

- · Before each use, verify meter operation by measuring a known voltage or current.
- · Never use the meter on a circuit with voltages that exceed the category based rating of this meter.
- · Do not use the meter during electrical storms or in wet weather.
- · Do not use the meter or test leads if they appear to be damaged.
- · Ensure meter leads are fully seated, and keep fingers away from the metal probe contacts when making measurements.
- · Do not open the meter to replace batteries while the probes are connected.
- Use caution when working with voltages above 60V DC, or 25V AC RMS. Such voltages pose a shock hazard.
- To avoid false readings that can lead to electrical shock, replace batteries if a low battery indicator appears.
- · Unless measuring voltage or current, shut off and lock out power before measuring resistance or capacitance.
- Always adhere to local and national safety codes. Use individual protective equipment to prevent shock and arc blast injury where hazardous live conductors are exposed.

See page 310 for additional information on warnings.



69149



Electronic Voltage Testers

- Measures AC and DC voltage at nine common levels up to 600V
- Bright LEDs indicate voltage reading without batteries installed
- Low impedance input reduces possibility of ghost voltages
- Permanently secured test leads are always there when they are needed
- Molded lead holders are perfect for easy measurements of tamper-proof outlets
- Probe wires with wear indicators built in
- Vibration and sound alerts for dangerous voltage levels
- Modern solid-state construction provides CAT IV 600V safety rating
- Bright light illuminates work area
- Audible continuity alerts at less than 270kΩ







Cat. No.	Safety Rating	Batteries	Height	Width	Depth	Weight
ET200	CAT IV 600V	3 x AAA	7-3/8" (187.32 mm)	2-3/8" (60.32 mm)	1-1/4" (31.75 mm)	8.1 oz. (230 g)

Digital Circuit Breaker Finder

- Quickly, accurately, and automatically find the corresponding circuit breaker of any standard 120V outlet
- For use on powered circuits only
- Does not require interruption of service
- Bright green arrow and loud beep provide clear indication of correct breaker
- Strong transmitter reaches distances up to 1000 ft. (305 m)
- Optional Circuit Breaker Finder Accessory Kit (Cat. No. 69411) refer to page 218: Find breakers of light fixtures and bare wires with light socket and alligator clip adapters





4000907				-
Cat. No.	Height	Width	Depth	Weight
ET300	Receiver: 6" (152.4 mm) Transmitter: 2-51/64" (71.0 mm)	Receiver: 2" (50.8 mm) Transmitter: 1-57/64" (48.0 mm)	Receiver: 57/64" (22.6 mm) Transmitter: 1-13/64" (30.6 mm)	Receiver: 3.2 oz. (91 g) Transmitter: 1.6 oz. (45 g)

See page 310 for additional information on warnings.



LISTED



Non-Contact Voltage Testers (NCVT-1/NCVT-2)

- Non-contact detection of standard voltage (48-1000V AC) in cables, cords, circuit breakers, lighting fixtures, switches, outlets, and wires
- High intensity, bright green LED indicates the tester is operational and aids in • illuminating the workspace
- Microprocessor controlled low-battery indicator
- Digitally controlled ON/OFF power button
- Auto Power-Off feature conserves and extends battery life
- Lightweight, durable polycarbonate plastic resin construction with a convenient pocket-clip
- 9.8 ft. (3 m) drop protection
- CAT IV 1000V safety rating provides expanded operation and protection
- Does NOT detect DC voltage

Additional Features for Dual Range NCVT-2

- Automatically detects and indicates low voltage (12 48 Volts AC) and standard voltage (48 - 1000 Volts AC), allowing broad application
- Non-contact detection of low-voltage in security, entertainment, communications, environmental control, and irrigation systems

Voltage Range	12 - 48 VOLTS AC (Low) NCVT-2 only	50 - 1000 VOLTS AC (Standard)
Audible	low-pitched pulsing beeping sound	high-pitched continuous beeping sound
Visual	blue LED turns off and red LED blinks (approximately 2x per second).	green LED turns off and red LED illuminates continuously.







CE



Cat. No.	Voltage Range	Frequency Range	Pollution Degree	Batteries	Overall Length	Width	Height	Weight	Weight w/Batteries
NCVT-1	50 - 1000V AC	50 - 500 Hz	2	2 x AAA	5-1/2" (139.7 mm)	23/32"(18.3 mm)	1" (25.4 mm)	0.8 oz (23 g)	1.6 oz. (45 g)
NCVT-2	12 - 1000V AC	50 - 500 Hz	2	2 x AAA	5-1/2" (139.7 mm)	23/32"(18.3 mm)	1" (25.4 mm)	0.8 oz (23 g)	1.6 oz. (45 g)

Non-Contact Voltage Tester with Flashlight (NCVT-3)

- Non-contact detection of voltage (12 1000V AC) in cables, cords, circuit breakers, ٠ light fixtures, switches, outlets and wires as well as voltage in security, entertainment, communications, environmental control and irrigation systems
- The visual indicator of the presence of voltage is an LED bar graph the higher the voltage sensed, or the closer to the voltage source, the more LEDs light up
- Bright flashlight illuminates work area and may be used independent of NCVT
- Auto Power-Off feature conserves and extends battery life
- · Lightweight, compact tool with pocket clip provides easy storage and quick access
- IP67: Dustproof and waterproof
- 6.6 ft. (2 m) drop protection
- CAT IV 1000V safety rating
- Does NOT detect DC voltage

LISTED





Cat. No.	Voltage Range	Frequency Range	Pollution Degree	Batteries	Overall Length	Width	Height	Weight	Weight w/Batteries
NCVT-3	12 - 1000V AC	50 - 500 Hz	2	2 x AAA	5-53/64" (148.0 mm)	23/32"(18.3 mm)	5-7/8" (149.2 mm)	1.2 oz. (34 g)	2.5 oz. (71 g)



CE



Receptacle Testers

- Light sequence indicates correct/incorrect wiring
- Conforms to UL Std 1436, Certified to CSA Std C22.2 #160
- Operating temp: 32°F to 140°F (0°C to 40°C)
- Built to withstand a 6.6 ft. (2m) drop

GFCI

No

Yes

Cat. No.

RT110

RT210

• Nominal Voltage: 110/125V AC at 50/60Hz in 3-wire outlet

Height

2-7/8" (73.0 mm)

2-7/8" (73.0 mm)

- Designed to detect the most common wiring problems in standard receptacles
- Cat. No. RT210 works on GFCI outlets and confirms operation of the ground fault

Width

1-7/8" (47.6 mm)

1-7/8" (47.6 mm)





RT210

69127



69133

Depth

1-5/8" (41.3 mm)

1-5/8" (41.3 mm)

- Quickly reveals shorts or broken circuits in all types of electrical devices and controls
- Tests for continuity of circuit with power off
- Bulb in handle glows when circuit is complete (bulb included)
- Pointed 3-3/4" (95 mm) probe gets right to the problem
- Deluxe 4" (102 mm) long handle with removable nylon cap holds replaceable bulb and battery
- 36" (915 mm) test lead with alligator clip
- Uses one AAA battery (not included)
- Proudly built in U.S.A. with global components

Cat. No.	Overall Length	Weight			
69133	43-3/4" (111.3 mm)	0.2 oz. (5.7 g)			
Replacement Part					
69131	replacement bulb for Cat. No. 69133	0.04 oz. (1.1 g)			

Circuit Tester



- Tests circuits rated from 80 to 600 volts AC/DC
- High-visibility neon lamp indicator
- High-impact, sealed 5-11/16" (144 mm) probe on long 24" (610 mm) leads for convenience in testing motors, fuses, relays, switches, etc.
- Resistor between each probe and lead

Cat. No.	Overall Length with Probes	Weight	
69105	35" (889.0 mm)	2.4 oz. (68 g)	

See page 310 for additional information on warnings.



www.kleintools.com

217

 Device for checking live 6-24V, AC or DC circuits 	
---	--

- Tests for shorts in automotive and truck electrical systems, motor field coils, radio and low-voltage circuits, ground circuits of all lamps, wiring, fuses, etc.
- Bulb in handle glows when circuit is complete (bulb included)
- Pointed 3-3/4" (95 mm) probe makes checking easier
- Deluxe 3-1/2" (89 mm) long handle with nylon top holds replaceable bulb
- 36" (915 mm) test lead with alligator clip

CE

Low-Voltage

Weight 2.0 oz. (57 g)

2.0 oz. (57 g)

Tester

Proudly built in U.S.A. with global components

Cat. No.	Overall Length	Weight		
69127	43-1/4" (1098.6 mm)	0.2 oz. (5.7 g)		
Replacement Part				
69130	replacement bulb for Cat. No. 69127	0.01 oz. (0.3g)		

Low-Voltage Twin-Lead Tester

- Tests 5-50 volt, AC or DC circuits and components
- Built-in lamp glows if circuit is live
- Each of the 4-1/2" (114 mm) test leads has an alligator clip on the end
- Handy pocket clip



Cat. No.	Overall Length	Weight
69134	8" (203.2 mm)	0.08 oz. (2.3 g)



4" (102 mm)

IR5

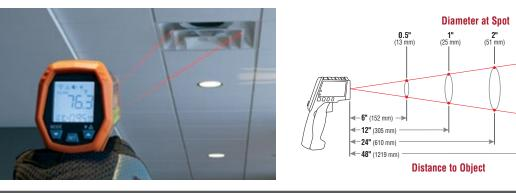
CE FCC

NEW

Specialty Testers

IR5 Dual Laser Infrared Thermometer

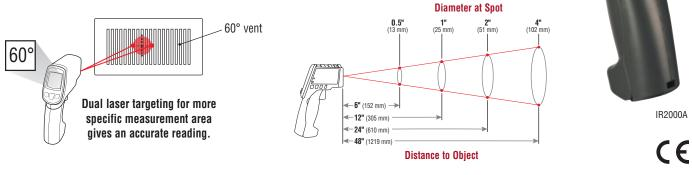
- Optical Resolution (Distance-to-spot) is 12:1
- Features include dual-laser targeting, auto-scan, max/min/avg/diff, high/low alarm, backlit display, auto power-off
- Drop protection to 6.6 ft. (2 m)
- Measurement Range: -22° to 752°F (-30° to 400°C)
- Uses one 9-volt battery, with battery life expectancy at 10 hours of continuous use with laser and backlight on
- Includes custom pouch and batteries
- Certified to IEC EN 61326-1:2006, EN608251:1994+A2:2001+A1:2002
- Adjustable emissivity
- Soft-touch, over-mold housing
- For ambient temperatures above freezing, the accuracy is +/- 4° F or +/- 2%; Accuracy below freezing is +/- 4° F plus 0.2 degrees per degree below 32° F



Cat. No).	Batteries	Height	Width	Depth	Weight	
IR5	NEW!	1 x 9V	6-53/64" (173.4 mm)	1-27/32" (46.9 mm)	4-17/32" (115.1 mm)	9.8 oz. (278 g)	

12:1 Dual Laser Infrared Thermometer

- Dual lasers for specific measurement areas
- Tight (12:1) distance-to-spot ratio for accurate target area temperature measurements
- Features a wide temperature measurement range: -76° to 1022°F (-60° to 550°C)
- K-type thermocouple range: -83.2° to 2552°F (-64° to 1400°C)
- Auto-scan and Max / Min / Average / Differential calculations
- Includes a temperature °F/°C button
- Has both a backlit display and worklight
- 6.6 ft. (2 m) drop protection
- Accessories included: case, K-type thermocouple and batteries



Cat. No.	Batteries	Height	Width	Thickness	Weight
IR2000A	2 x AAA	6.76" (171.70 mm)	1.87" (47.49 mm)	1.87" (47 mm)	9.0 oz. (255 g)

See page 310 for additional information on warnings.




www.kleintools.com



Specialty Testers

Video Borescope



Borescope

- Use the borescope to view inaccessible areas
- It features a durable camera snake, a high resolution screen, mirror image and an adjustable LED work light
- IP67: Dustproof and waterproof camera
- Multiple Applications: Electrical, HVAC, Plumbing, Automotive, Aircraft. Use to view inaccessible areas: inside a wall, down the drain, in furnace or vent
- Package contents: Borescope, 17 mm gooseneck camera, Rechargeable lithium ion battery, Mirror camera attachment, Hook camera attachment, Magnet camera attachment, USB data adapter/charger, USB power adapter/ charger, Instruction manual





Cat. No.	Batteries	Height	Width	Depth	Weight
ET510	Lithium-ion	6-17/32" (165.9 mm)	2-27/32" (72.2 mm)	1-35/64" (39.3 mm)	8.1 oz. (230 g)

See page 310 for additional information on warnings.





Test & Measurement Line Accessories

Circuit Breaker Finder Accessory Kit



69411

- For use with ET300 Digital Circuit Breaker Finder refer to page 213
- Light socket adapter for finding the corresponding circuit of a lighting fixture
- Alligator clip adapter enables use of Digital Circuit Breaker Finder on bare wires

Cat. No.	Weight
69411	2.1 oz. (60 g)

Replacement Test Lead Sets

- Safety Rating: Category IV 600V and CAT III 1000V
- Screw-on alligator clips attach to wires and other conductors
- Intended for use as replacement test leads for meters that have standard, banana-type input jacks
- Leads are 41" (1,041 mm) long
- Cat. No. 69410 replacement test-lead set for MM300, MM400, MM600 and MM700
- Cat. No. 69418 replacement test-lead set for CL110, CL210, CL310, CL600, CL700 and CL800
- The leads perform accurately with Klein Tools' meters and other manufacturer's meters

Cat. No.	Overall Length	Weight	
69410	41" (1041.4 mm)	3.2 oz. (91 g)	
69418	41" (1041.4 mm)	3.4 oz. (96 g)	

Test Lead Set

- Each lead has alligator clips attached to both ends
- Multi-purpose tooth pattern for better gripping of wires and test points



Cat. No.	Overall Length	Weight
69128	32" (812.8 mm)	6.4 oz. (181.4 g)



Replacement K-Type Thermocouples

- This UL[®] listed replacement thermocouple (Cat. No. 69028) is for use with Klein Tools multimeters and clamp meters as shown on list below
- Temperature measurement range is 0-250° Celsius
- Leads compatible with and fit lead storage compartments on most Klein meters



Cat. No.	Туре	Multimeter	Clamp Meter	IR Gun	DTL	Weight
69028	K-Type Banana Thermocouple	MM200, MM400, MM600, MM700, MM1000, MM1300, MM2000, MM2300, MM6000	CL200, CL210, CL310, CL330, CL700, CL800 CL1300, CL2300	_	—	0.7 oz. (20 g)
69413	K-Type Thermocouple	—	CL1100, CL2100	IR2000, IR2000A, IR3000	—	0.2 oz. (5.7 g)
69414	DTL K-Type Thermocouple	_	—	—	DTL302, DTL304	0.2 oz. (5.7 g)



See page 310 for additional information on warnings.

www.kleintools.com



Test & Measurement Line Accessories



- IP67: Dustproof and waterproof camera
- Bright LED worklight
- Gooseneck design for greater control and positioning
- Smaller footprint when penetrating walls and panels

Cat. No.	Dimensions	Weight
69450	6 mm x 1 m (0.23" x 3.28')	3.5 oz. (99 g)
69451	6 mm x 2 m (0.23" x 6.56')	5.5 oz. (156 g)



- Extends the reach of 17 mm and 6 mm borescope cameras
- Up to two extensions can be used with 17 mm camera
- without loss of video quality, to 9.9 ft. (3 m)
- Maximum of four extensions plus camera

Cat. No.	Dimensions	Weight
69455	17 mm x 1 m (0.66" x 3.28')	9.3 oz. (264 g)



Gooseneck design for greater control and positioning

Cat. No.	Dimensions	Weight
69454	17 mm x 1 m (0.66" x 3.28')	9.5 oz. (269 g)

Borescope Attachment Tools

• Compatible with 17 mm diameter camera



Cat. No.	Weight	Included
69457	0.4 oz. (11.0 g)	1-5/8" (41.3 mm) Mirror Camera Attachment, 3" (76.2 mm) Hook Camera Attachment, 3-1/4" (82.6 mm) Magnet Camera Attachment

Line Splitter 10x

- Allows the measuring of current draw up to 15A without splitting the load's power cord
- For use with all Klein Tools clamp meters and othe manufacture clamp meters
- · Can be used to perform voltage checks with standard multimeter probes
- Provides 10X measurement mode
- For North American-style outlets only

WARNINGS:

- · Do NOT use with loads greater than 15A.
- Risk of electric shock and burn. Contact with live circuits could result in death or serious injury. · Do not use if line splitter appears damaged. If in doubt, replace line splitter. Do NOT use line
- splitter if wet. For indoors use only.

Cat. No.	Height	Width	Depth	Weight
69409	4-43/64" (118.7 mm)	2-9/32" (57.9 mm)	1" (25.4 mm)	3.9 oz. (111 g)





69409

221

See page 310 for additional information on warnings.





Test & Measurement Line Accessories

Magnetic Hangers

- Durable nylon weave resists wear and tear
- Constructed with powerful rare earth magnets
- Has a secure loop & hook
- Hanger allows the user to safely work hands-free
- Cat. No. 69190 clips securely into back of rubber boot

Cat. No.	Application	For Use With	Weight
69417	Electrician's Multimeters and Select Clamps	MM300, MM400, MM600, MM700, CL600, CL700, CL800	1.1 oz. (31 g)
69190	Electrician's Previous Generation Multimeters	MM1000, MM1300, MM2000, MM2300	1.1 oz. (31 g)



5189



69190

69417

5184

Tradesman Pro[™] Hard Cases

- · Hard shell protects tools, meters, small parts and tech devices
- Soft interior lining
- Durable zipper closure

Cat. No.	Width	Height	Depth	Weight
5184	6-1/2" (165.1 mm)	8-3/4" (222.3 mm)	2-1/4" (57.2 mm)	10.1 oz. (286 g)
5189	5-1/2" (139.7 mm)	10-1/4" (260.4 mm)	2-1/4" (57.2 mm)	10.1 oz. (286 g)

Tradesman Pro[™] Carrying Cases

- Two layers of padding protect even delicate instruments
- · Heavy-duty zipper and rugged PVC coated polyester for durability
- Pockets for quick access and organization
- Cat. No. 69406 has loop with snap closure to attach to belts, bags and backpacks
- Cat. Nos. 69407 and 69408 have sturdy handle with box stitching for secure transportation and convenient hanging
- Cat. Nos. 69406 and 69407 recommended for meters, testers, infrared guns, and small tools
- Cat. No. 69408 recommended for meters, testers, infrared guns, tools, and borescopes

Cat. No.	Pockets	Width	Height	Depth	Weight
69406	1	4-1/2" (114.3 mm)	9-1/4" (235.0 mm)	2-1/4" (57.2 mm)	6.1 oz. (173 g)
69407	2	6" (152.4 mm)	10-1/4" (260.4 mm)	2-1/4" (57.2 mm)	8.5 oz. (240 g)
69408	2	7" (177.8 mm)	10-1/4" (260.4 mm)	2-1/4" (57.2 mm)	10.6 oz. (299 g)

Carrying Case

- Constructed of black 600 Denier Nylon
- Has a heavy-duty PVC zipper and zinc alloy zipper tag
- The case has exceptional resistance to abrasions, punctures and tears
- Easily fits the following Klein Tools test and measurement meters: MM300, MM400, MM600, MM700, CL110, CL210, CL310, CL330, CL600, CL700 and CL800
- Convenient storage for other test and measurement products

Cat. No.	Width	Height	Depth	Weight
69401	4" (101.6 mm)	9-1/4" (235.0 mm)	2-1/4" (57.2 mm)	3.2 oz. (91 g)



69401

See page 310 for additional information on warnings.



www.kleintools.com





High Voltage Testers

Detect a wide range of AC voltage in overhead conductors and cables

Non-Con • Use to check	nge High Voltag tact Tester (for the presence of voltag nductors or to find faults i	ge in				Dee	
• HIGH range	for 50V AC to 1.5kV AC for 1.5kV AC to 132kV AC able carrying case						
	oltage Range ow: 50V AC - 1.5kV AC High: 1.5	5kV AC - 132kV AC	Length 13" (330.2 mm)	Weight 10.6 oz. (299 g)		isual signal indicates resence of voltage.	1
Broad-Ra	ange Non-Conta	act Tester					
 Use to check conductors of 	for the presence of voltage for to find faults in cables	ge in overhead				- <u>10</u> -0	Universal Adapter Ir
35kV, 69kV,	ranges up to 230kV AC (2 115kV, 230kV)						-
	able carrying case and uni	iversal/shotgun adapte	1				H
Cat. No.	Voltage Range	Length		Weight			
HVNCVT-2	up to 230kV AC	10-25/64" (26	30.4 mm)	1.4 lbs. (0.64 kg)			
Broad-Ra	ange Contact Te	ester					
 Contact teste 	er indicates the presence of nductors 5kV AC to 36kV A	of voltage in			KLE TOO HIGH VOLT	IN. MET LS AGE CONTACT TESTER	Pere
 Includes dur 	able carrying case						
Cat. No.	Voltage Range	Length	,	Weight			
HVCT-1	5 - 36kV AC	9.7" (246.38)	<u>mm)</u>	0.68 lbs. (0.31 kg)			
Fibergla	ss Telescoping	Handle		× - 1			
5	ecking voltage up to 1,000				UF .		
 Used for che 		ah_Voltage					
 Used for che Connects to Contact Test 	the hot stick end of the Hi er (Cat. No. HVCT-1)						
 Used for che Connects to Contact Test Dielectric po 	the hot stick end of the Hi						





The Klein Tools **AEPJS1** is a powered speaker that provides 5 watts of high-quality sound for smart phones, tablets, computers and other audio devices via a wireless Bluetooth* connection or wired auxiliary input. It answer calls hands-free with the built-in speakerphone and can be magnetically attached to any steel surface, attached to Klein's Lighted Tool Bag (Cat. No. 55431), mounted to a standard 1/4-20 tripod, attached to a lanyard, or simply stood up on any solid, level surface.

TOP, SIDE & FRONT OF UNIT







You Tube

[O]

www.kleintools.com



Test & Measurement

Crafted for optimum durability, reliability and functionality, our line of test and measurement equipment is engineered with the user in mind. Designed for, and by electricians, our electrical testers provide the latest in innovative, time-saving features that professionals require.


For Professionals... Since 1857 ™



<u>a a a</u>

Tough Digital Clamp Meters

True RMS Measurement



(
Fea	tures	CL600	CL700	CL800
	Drop Protection	6.6 ft. (2 m)	6.6 ft. (2 m)	6.6 ft. (2 m)
	Ingress Protection	IP40	IP40	IP40
	Safety	CAT IV 600V	CAT IV 600V	CAT IV 600V
Ĩ	AC Voltage (Volts)	1000V	1000V	1000V
V	DC Voltage (Volts)	1000V	1000V	1000V
Â	AC Current (Amps)	600A	600A	600A
Ā	DC Current (Amps)	-	-	600A
Ω	Ohms (Resistance)	60MΩ	60MΩ	60ΜΩ
mV	AC Millivolts	-	—	-
mV	DC Millivolts	•	•	•
TRMS	True RMS	•	٠	•
•)))	Audible Continuity	•	•	•
-¥-	Backlight	•	•	•
°F °C	Temperature	_	-14° – 1000°F (-26° – 538°C)	-14° – 1000°F (-26° – 538°C)
LOW Z	Low Impedance	_	٠	•
NCV	Non-Contact Voltage Testing	•	٠	•
AUTO	Auto Ranging	•	٠	•
RANGE	Range Hold	•	٠	•
HOLD	Data Hold	•	٠	•
►	Diode Test	•	•	•
46	Capacitance Test	_	6000 μF	6000 μF
Hz %	Frequency / Duty Cycle	_	1Hz – 500 KHz	1Hz – 500 KHz
MAX/ Min	Max / Min	•	•	•
	Magnetic Mount	Available As Accessory	Available As Accessory	Available As Accessory
	Worklight	_	_	•
APO	Auto-Power Off	•	٠	•
8888 LCD	LCD Display Count	6000	6000	6000

Specifications are subject to change. See page 310 for additional information on warnings.

See warning section on page 208 for important safety information regarding clamp meters 🔬 😨 🚺



NEW

Digital Clamp Meters



- CAT III 600V, Class 2, Double insulation safety rating
- Backlit display for clear readings
- Low battery indicator and easily accessible battery compartment
- Meets requirements for use in basic and controlled electromagnetic environments like residential, office and lightindustrial locations
- Built to withstand a 3.3 ft. (1 m) drop
- The CL110 is an auto-ranging digital clamp meter that measures AC current via the clamp, and AC/DC voltage, resistance and continuity via test leads
- The CL210 is an auto-ranging digital clamp meter that measures AC current via the clamp, AC/DC voltage, resistance and continuity via test leads, and temperature via a thermocouple probe
- The CL310 is an auto-ranging True Root-Mean-Squared (TRMS) digital clamp meter that measures AC current via the clamp, AC/DC voltage, resistance, continuity, frequency, capacitance, and tests diodes via test leads, and temperature via a thermocouple probe



The CL330 is an auto-ranging True Root-Mean-Squared (TRMS) digital clamp meter that measures AC current via the clamp, AC/DC voltage, resistance, continuity, frequency, capacitance, and tests diodes via test-leads, and temperature via a thermocouple probe. It features a super bright high visibility dual-line OLED display screen that optimizes viewability in dark or bright environments and when viewed at indirect angles



IRAA 1888 8888 100 **Features** CL110 CL210 CL310 CL330 **Drop Protection** 3.3 ft. (1 m) 3.3 ft. (1 m) 3.3 ft. (1 m) 3.3 ft. (1 m) -Ingress Protection Safety CAT III 600V CAT III 600V CAT III 600V CAT III 600V AC Voltage (Volts) ĩ 600V 600V 600V 600V V DC Voltage (Volts) 600V 600V 600V 600V Â AC Current (Amps) 400A 400A 400A 400A DC Current (Amps) _ _ _ Α $|\Omega|$ Ohms (Resistance) 20MΩ 20MΩ 40MΩ 40MΩ AC Millivolts mV • • mV DC Millivolts TRMS True RMS . _ _ •))) Audible Continuity . . • **-`∳**-Backlight • • -40° – 1832°F -40° – 1832°F -40° - 1832°F °F °C Temperature _ (-40° - 1000°C) (-40° - 1000°C) (-40° - 1000°C) LOW Z Low Impedance Non-Contact NCV _ Voltage Testing AUTO Auto Ranging • • • . RANGE Range Hold • • • HOLD Data Hold • • • Diode Test • • Capacitance Test 4000 µF 4000 µF _ _ Ηz % Frequency / Duty Cycle 10Hz - 1MHz 10Hz – 1MHz MAX Max / Min MAX only MAX only • C: Magnetic Mount **-**Worklight _ _ APO Auto-Power Off • • • • 8888 LCD LCD Display Count 2000 2000 4000 **OLED** Display Count 4000 _ _ _ Bar Graph linni _



Specifications are subject to change. See page 310 for additional information on warnings.

See warning section on page 208 for important safety information regarding clamp meters



Clamp Meters

Clamp Meter Specifications

Cat. No.	Safety Rating	Batteries	Jaw Size	Height	Width	Depth	Weight	Included Accessories
CL110	CAT III 600V	3 x AAA	1-1/8" (28.6 mm)	8-45/64" (221.1 mm)	3-1/64" (76.6 mm)	1-39/64" (40.9 mm)	10.1 oz. (286 g)	Carrying Case, 41" (1041.4 mm) Test Leads and Batteries
CL210	CAT III 600V	3 x AAA	1-1/8" (28.6 mm)	8-45/64" (221.1 mm)	3-1/64" (76.6 mm)	1-39/64" (40.9 mm)	10.1 oz. (286 g)	Carrying Case, 41" (1041.4 mm) Test Leads, Thermocouple with Adapter, and Batteries
CL310	CAT III 600V	3 x AAA	1-1/8" (28.6 mm)	8-45/64" (221.1 mm)	3-1/64" (76.6 mm)	1-39/64" (40.9 mm)	10.1 oz. (286 g)	Carrying Case, 41" (1041.4 mm) Test Leads, Thermocouple with Adapter, and Batteries
CL330 NEW!	CATIII 600V, Class 2, Double insulation	3 x AAA	1-1/8" (28.6 mm)	8-21/32" (219.9 mm)	3-1/32" (77.0 mm)	1-39/64" (40.9 mm)	9.9 oz. (281 g)	Pouch, 41" (1041.4 mm) Test Leads, Thermocouple, and Batteries
CL600	CAT IV 600V	2 x AAA	1-3/8" (34.9 mm)	9-3/32" (231.0 mm)	3-13/16" (96.8 mm)	1-35/64" (39.3 mm)	11.8 oz. (335 g)	Carrying Case, 41" (1041.4 mm) Test Leads and Batteries
CL700	CAT IV 600V	2 x AAA	1-3/8" (34.9 mm)	9-3/32" (231.0 mm)	3-13/16" (96.8 mm)	1-35/64" (39.3 mm)	11.8 oz. (335 g)	Carrying Case, Test Leads, Thermocouple with Adapter, and Batteries
CL800	CAT IV 600V	2 x AAA	1-3/8" (34.9 mm)	9-3/32" (231.0 mm)	3-13/16" (96.8 mm)	1-35/64" (39.3 mm)	12.5 oz. (354 g)	Carrying Case, 41" (1041.4 mm) Test Leads, Thermocouple with Adapter, and Batteries

Electrical Maintenance & Test Kit

- Cat. No. RT210 detects the most common wiring problems in standard and GFCI receptacles including open ground, reverse polarity, open hot, open neutral, and hot/ground reversed
- Cat. No. 69409 Line splitter 10x allows the measuring of current draw up to 15A without splitting the load's power cord
- Cat. No. CL110 has CAT III 600V, Class 2, Double insulation safety rating and features a backlit display for clear readings
- RT210 withstands a 6.6 ft. (2 m)
- Includes a carrying case, test leads and batteries





Cat. No. Kit Contains CL110KIT

Т						15.1 oz. (428 g)
	Cat. No.	Batteries	Height	Width	Depth	
	CL110	3 x AAA	8-45/64" (221.1 mm)	3-1/64" (76.6 mm)	1-39/64" (40.9 mm)	_
	RT210	N/A	2-7/8" (73.0 mm)	1-7/8" (47.6 mm)	1-5/8" (41.3 mm)	_
	69409	N/A	4-43/64" (118.7 mm)	2-9/32" (57.9 mm)	1" (25.4 mm)	_
			ions see individual pro 10 - page 215, 69409			-

∆WARNINGS:

To ensure safe operation and service of the tester, follow these instructions. Failure to observe these warnings can result in severe injury or death.

- Before each use, verify meter operation by measuring a known voltage or current.
- · Never use the meter on a circuit with voltages that exceed the category based rating of this meter.
- Do not use the meter during electrical storms or in wet weather.
- Do not use the meter or test leads if they appear to be damaged.
- · Ensure meter leads are fully seated, and keep fingers away from the metal probe contacts when making measurements.
- · Do not open the meter to replace batteries while the probes are connected.
- Use caution when working with voltages above 60V DC, or 25V AC RMS. Such voltages pose a shock hazard.
- To avoid false readings that can lead to electrical shock, replace batteries if a low battery indicator appears.
- Unless measuring voltage or current, shut off and lock out power before measuring resistance or capacitance.
- · Always adhere to local and national safety codes. Use individual protective equipment to prevent shock and arc blast injury where hazardous live conductors are exposed.



CL110KIT



Specialty Clamp Meters

1000A AC/DC TRMS Clamp Meter (CL2500)

- Extra wide jaw opening accommodates a greater measuring area
- True RMS accurate readings for all signals
- Worklight in jaw area



200A AC Fork Meter (CL3200)

- Extra large jaw opening accepts 3/0 wire
- Short jaw depth for increased access in tight spaces
- Worklight by jaw illuminates work space



Feat	ures	CL2500 1000A AC/DC	CL3200 200A AC Fork Meter
	Drop Protection	3.3 ft. (1 m)	3.3 ft. (1 m)
E/	Ingress Protection	IP42	IP30
	Safety	CAT IV 600V	CAT IV 600V
v v	AC Voltage (Volts)	750A	750A
V	DC Voltage (Volts)	1000V	1000V
Ã	AC Current (Amps)	1000A	200A
Ā	DC Current (Amps)	1000A	_
Ω	Ohms (Resistance)	60MΩ	40MΩ
TRMS	True RMS	٠	-
•)))	Audible Continuity	•	•
-\ \	Backlight	٠	٠
LOW Z	Low Impedance	_	٠
NCV	Non-Contact Voltage Testing	٠	•
AUTO	Auto Ranging	_	٠
RANGE	Range Hold	٠	•
HOLD	Data Hold	٠	•
▶+	Diode Test	٠	_
-16	Capacitance Test	6000µF	_
Hz %	Frequency / Duty Cycle	٠	_
MAX/ Min	Max / Min	٠	_
	Magnetic Mount	٠	٠
	Worklight	٠	٠
APO	Auto-Power Off	٠	٠
lmıl	Bar Graph	٠	٠
8888 LCD	LCD Display Count	6000	4000

Cat. No.	NIST certified	Safety Rating	Batteries	Jaw Size	Height	Width	Depth	Weight	Included Accessories
CL2500	—	CAT IV 600V	2 x AAA	1.97" (50.03 mm)	8.09" (205.48 mm)	2.56" (65.02 mm)	1.38" (35.05 mm)	13.6 oz. (386 g)	Test Leads, Case and Batteries
CL3200	—	CAT IV 600V	2 x AAA	0.63" (16 mm)	7.06" (179.32 mm)	2.56" (65.02 mm)	1.34" (34.03 mm)	7.9 oz. (224 g)	Test Leads, Case and Batteries



Specifications are subject to change. See page 310 for additional information on warnings.

See warning section on page 208 for important safety information regarding clamp meters



Tough Digital Multimeters





Included:

- Carrying case
- Test leads with CAT III/CAT IV safety caps
- Alligator clips
- Thermocouple with adapter
- Batteries



Backlit LCD display screen

KLEIN

- CAT IV 600V safety rating
- Built to withstand a 6.6' (2 m) drop
- For use in basic and controlled electromagnetic environments like residential, office and light-industrial locations
- Low battery indicator and easily accessible battery and fuse replacement compartment
- The **MM600** is an auto-ranging digital multimeter that measures AC/DC voltage, AC/DC current, and resistance. It also measures temperature, capacitance, frequency, duty-cycle, tests diodes and continuity
- The MM700 is an auto-ranging True Root-Mean-Squared (TRMS) digital multimeter that measures AC/DC voltage, AC/DC current, and resistance. It also measures temperature, capacitance, frequency, dutycycle, and tests diodes and continuity



			<u> </u>
Fea	atures	MM600	MM700
	Drop Protection	6.6 ft. (2 m)	6.6 ft. (2 m)
	Ingress Protection	IP42	IP42
$\underline{\mathbb{N}}$	Safety	CAT IV 600V	CAT IV 600V
ĩ	AC Voltage (Volts)	1000V	1000V
V	DC Voltage (Volts)	1000V	1000V
Ã	AC Current (Amps)	10A	10A
Ā	DC Current (Amps)	10A	10A
Ω	Ohms (Resistance)	40ΜΩ	40MΩ
тV	DC Millivolts	•	•
mΆ	AC Milliamps	•	•
mĀ	DC Milliamps	•	•
μÃ	AC Microamps	•	•
μÄ	DC Microamps	•	•
RMS	True RMS	_	•
•)))	Audible Continuity	•	•
¥-	Backlight	•	•
F℃	Temperature	0° – 1000°F (-18° – 538°C)	0° – 1500°F (-18° – 816°C)
.ow Z	Low Impedance	_	•
\UTO	Auto Ranging	•	•
ANGE	Range Hold	•	•
IOLD	Data Hold	•	•
►	Diode Test	•	•
	Capacitance Test	1000 μF	4000 µF
lz %	Frequency / Duty Cycle	1Hz – 500 KHz	1Hz – 500 KHz
NAX/ Min	Max / Min	•	•
.ERJ	Lead Warning	•	•
ml	Bar Graph	_	•
Ę	Magnetic Mount	Available As Accessory	Available As Accessory
1P0	Auto-Power Off	•	•
F EST	Battery Test	_	_
1888 110	LCD Display Count	4000	4000

Specifications are subject to change. See page 310 for additional information on warnings.

212

See warning section on page 212 for important safety information regarding multimeters





Digital Multimeters



Included:

- Test leads with CAT III/CAT IV safety caps
- Thermocouple with adapter (temperature-measuring models only)
- Batteries



- CAT III 600V safety rating
- Built to withstand a 3.3 ft. (1 m) drop
- For use in basic and controlled electromagnetic environments like residential, business and light-industrial locations
- Low battery indicator and easily accessible battery compartment
- The MM300 is a manual-ranging digital multimeter that measures AC/DC voltage, DC current, and resistance. It also tests diodes and continuity, and has a battery test mode
- The MM400 is an auto-ranging digital multimeter that measures AC/DC voltage, AC/DC current, and resistance. It also measures temperature, capacitance, frequency, duty-cycle, and tests diodes and continuity



		0	0.0
Fea	tures	MM300 Manual Ranging	MM400 Auto Ranging
	Drop Protection	3.3 ft. (1 m)	3.3 ft. (1 m)
E/	Ingress Protection	—	_
$\underline{\mathbb{N}}$	Safety	CAT III 600V	CAT III 600V
ĩ	AC Voltage (Volts)	600V	600V
V	DC Voltage (Volts)	600V	600V
Ã	AC Current (Amps)	—	10A
Ā	DC Current (Amps)	10A	10A
Ω	Ohms (Resistance)	20ΜΩ	40ΜΩ
mV	DC Millivolts	•	•
mĂ	AC Milliamps	—	•
mĀ	DC Milliamps	•	•
m A	AC Microamps	—	•
μÄ	DC Microamps	•	•
RMS	True RMS	_	_
•))	Audible Continuity	•	•
÷.	Backlight	_	•
F℃	Temperature	—	0° – 1000°F (-18° – 538°C)
.ow Z	Low Impedance	—	—
UTO	Auto Ranging	_	•
ANGE	Range Hold	—	•
OLD	Data Hold	•	•
	Diode Test	•	•
	Capacitance Test	_	200 µF
lz %	Frequency / Duty Cycle	_	1Hz – 50 KHz
1AX/ Min	Max / Min	_	•
ERd	Lead Warning	_	-
1111 	Bar Graph	_	-
Ę	Magnetic Mount	Available As Accessory	Available As Accessory
AP0	Auto-Power Off	_	•
+ TEST	Battery Test	•	-
160 100	LCD Display Count	2000	4000





Multimeters

Multimeter Specifications

Cat. No.	Safety Rating	Batteries	Height	Width	Depth	Weight	Included Accessories
MM300	CAT III 600V	2 x AAA	6" (152.4 mm)	3-1/6" (77.8 mm)	1-25/32" (45.2 mm)	8.1 oz. (230 g)	Test Leads and Batteries
MM400	CAT III 600V	2 x AAA	6" (152.4 mm)	3-1/6" (77.8 mm)	1-25/32" (45.2 mm)	8.1 oz. (230 g)	Test Leads, Batteries and Thermocouple
MM600	CAT IV 600V	2 x AAA	7" (177.8 mm)	3-35/64" (90.1 mm)	2-3/32" (53.2 mm)	14.4 oz. (408 g)	Carrying Case, Test Leads, Thermocouple, and Batteries
MM700	CAT IV 600V	2 x AAA	7" (177.8 mm)	3-35/64" (90.1 mm)	2-3/32" (53.2 mm)	14.4 oz. (408 g)	Carrying Case, Test Leads, Thermocouple, Batteries, and Alligator Clips

Multimeter Replacement Fuses





Cat. No.	For Use With	Fuse Type
69191	MM1000, MM1300, MM2000, MM2300, MM6000	F 11A/1000V
69192	MM1000, MM1300, MM2000, MM2300, MM6000	F 440mA/1000V
69193	MM100 Fuse Kit	F10A/500V, F250mA/250V
69194	MM200 Fuse Kit	F10A/500V, F400mA/250V
New Test and Measurem	ent Instruments	
69031	MM300	5x20 200MA 600V
69032	MM300, MM400	6x32 10A 600V
69033	MM400	5x20 500MA 600V
69034	MM600, MM700	10x38 10A 1000V
69035	MM600, MM700	6x32 500MA 1000V

Electrical Test Kit

- The MM300 multimeter was developed to withstand daily wear and tear on the job site, and has a safey rating of CAT III 600V, Class 2, Double insulation
- The NCVT-1 has a bright green LED to indicate the red and warning tones sound when voltage is det
- NCVT-1 has a digitally-controlled ON/OFF power to feature to conserve and extend battery life
- Receptacle tester detects wiring configurations an ٠ ground, open hot, open neutral, hot/ground rever of ground, multiple hot wires, or a combination o

Includes visual and audible continuity indicators i

Batteries

2 x AAA

Includes test leads and batteries

Cat. No. Set Contains

Cat. No.

MM300

69149

to indicate the t voltage is detec	tester is working; it ted	changes to				RIGIGIO	
I/OFF power but ery life	tton and auto powe	r-off			di	0-m2	
	indicates correct w d; it does not indica lefects				FUELS		
ty indicators up	<u>_</u>		•CE				
			Weight		Destation	and the second	-
			15.1 oz. (428 g)			KLEIN TOOLS.	
Height	Width	Depth				KLEIN I	
6" (152.4 mm)	3-1/6" (77.8 mm)	1-25/32" (45.2 mm)				-	
1" (05 (mm)	$00/00^{\parallel}(10.0 \text{ mm})$	$00/00^{\parallel}(10.0 \text{ mm})$		-	1000		

NCVT-1 2 x AAA 1" (25.4 mm) 23/32"(18.3 mm) 23/32"(18.3 mm) Receptacle testor N/A 2.75" (69.9 mm) 1.5" (38.1 mm) 1" (25.4 mm) For additional specifications see individual product pages

(MM300 - page 211, NCVT-1 - page 214)

WARNINGS:

To ensure safe operation and service of the tester, follow these instructions. Failure to observe these warnings can result in severe injury or death.

- · Before each use, verify meter operation by measuring a known voltage or current.
- · Never use the meter on a circuit with voltages that exceed the category based rating of this meter.
- · Do not use the meter during electrical storms or in wet weather.
- · Do not use the meter or test leads if they appear to be damaged.
- · Ensure meter leads are fully seated, and keep fingers away from the metal probe contacts when making measurements.
- · Do not open the meter to replace batteries while the probes are connected.
- Use caution when working with voltages above 60V DC, or 25V AC RMS. Such voltages pose a shock hazard.
- To avoid false readings that can lead to electrical shock, replace batteries if a low battery indicator appears.
- · Unless measuring voltage or current, shut off and lock out power before measuring resistance or capacitance.
- Always adhere to local and national safety codes. Use individual protective equipment to prevent shock and arc blast injury where hazardous live conductors are exposed.

See page 310 for additional information on warnings.



69149



Electronic Voltage Testers

- Measures AC and DC voltage at nine common levels up to 600V
- Bright LEDs indicate voltage reading without batteries installed
- Low impedance input reduces possibility of ghost voltages
- Permanently secured test leads are always there when they are needed
- Molded lead holders are perfect for easy measurements of tamper-proof outlets
- Probe wires with wear indicators built in
- Vibration and sound alerts for dangerous voltage levels
- Modern solid-state construction provides CAT IV 600V safety rating
- Bright light illuminates work area
- Audible continuity alerts at less than 270kΩ







Cat. No.	Safety Rating	Batteries	Height	Width	Depth	Weight
ET200	CAT IV 600V	3 x AAA	7-3/8" (187.32 mm)	2-3/8" (60.32 mm)	1-1/4" (31.75 mm)	8.1 oz. (230 g)

Digital Circuit Breaker Finder

- Quickly, accurately, and automatically find the corresponding circuit breaker of any standard 120V outlet
- For use on powered circuits only
- Does not require interruption of service
- Bright green arrow and loud beep provide clear indication of correct breaker
- Strong transmitter reaches distances up to 1000 ft. (305 m)
- Optional Circuit Breaker Finder Accessory Kit (Cat. No. 69411) refer to page 218: Find breakers of light fixtures and bare wires with light socket and alligator clip adapters





4000907				-
Cat. No.	Height	Width	Depth	Weight
ET300	Receiver: 6" (152.4 mm) Transmitter: 2-51/64" (71.0 mm)	Receiver: 2" (50.8 mm) Transmitter: 1-57/64" (48.0 mm)	Receiver: 57/64" (22.6 mm) Transmitter: 1-13/64" (30.6 mm)	Receiver: 3.2 oz. (91 g) Transmitter: 1.6 oz. (45 g)

See page 310 for additional information on warnings.



LISTED



Non-Contact Voltage Testers (NCVT-1/NCVT-2)

- Non-contact detection of standard voltage (48-1000V AC) in cables, cords, circuit breakers, lighting fixtures, switches, outlets, and wires
- High intensity, bright green LED indicates the tester is operational and aids in • illuminating the workspace
- Microprocessor controlled low-battery indicator
- Digitally controlled ON/OFF power button
- Auto Power-Off feature conserves and extends battery life
- Lightweight, durable polycarbonate plastic resin construction with a convenient pocket-clip
- 9.8 ft. (3 m) drop protection
- CAT IV 1000V safety rating provides expanded operation and protection
- Does NOT detect DC voltage

Additional Features for Dual Range NCVT-2

- Automatically detects and indicates low voltage (12 48 Volts AC) and standard voltage (48 - 1000 Volts AC), allowing broad application
- Non-contact detection of low-voltage in security, entertainment, communications, environmental control, and irrigation systems

Voltage Range	12 - 48 VOLTS AC (Low) NCVT-2 only	50 - 1000 VOLTS AC (Standard)
Audible	low-pitched pulsing beeping sound	high-pitched continuous beeping sound
Visual	blue LED turns off and red LED blinks (approximately 2x per second).	green LED turns off and red LED illuminates continuously.







CE



Cat. No.	Voltage Range	Frequency Range	Pollution Degree	Batteries	Overall Length	Width	Height	Weight	Weight w/Batteries
NCVT-1	50 - 1000V AC	50 - 500 Hz	2	2 x AAA	5-1/2" (139.7 mm)	23/32"(18.3 mm)	1" (25.4 mm)	0.8 oz (23 g)	1.6 oz. (45 g)
NCVT-2	12 - 1000V AC	50 - 500 Hz	2	2 x AAA	5-1/2" (139.7 mm)	23/32"(18.3 mm)	1" (25.4 mm)	0.8 oz (23 g)	1.6 oz. (45 g)

Non-Contact Voltage Tester with Flashlight (NCVT-3)

- Non-contact detection of voltage (12 1000V AC) in cables, cords, circuit breakers, ٠ light fixtures, switches, outlets and wires as well as voltage in security, entertainment, communications, environmental control and irrigation systems
- The visual indicator of the presence of voltage is an LED bar graph the higher the voltage sensed, or the closer to the voltage source, the more LEDs light up
- Bright flashlight illuminates work area and may be used independent of NCVT
- Auto Power-Off feature conserves and extends battery life
- · Lightweight, compact tool with pocket clip provides easy storage and quick access
- IP67: Dustproof and waterproof
- 6.6 ft. (2 m) drop protection
- CAT IV 1000V safety rating
- Does NOT detect DC voltage

LISTED





Cat. No.	Voltage Range	Frequency Range	Pollution Degree	Batteries	Overall Length	Width	Height	Weight	Weight w/Batteries
NCVT-3	12 - 1000V AC	50 - 500 Hz	2	2 x AAA	5-53/64" (148.0 mm)	23/32"(18.3 mm)	5-7/8" (149.2 mm)	1.2 oz. (34 g)	2.5 oz. (71 g)



CE



Receptacle Testers

- Light sequence indicates correct/incorrect wiring
- Conforms to UL Std 1436, Certified to CSA Std C22.2 #160
- Operating temp: 32°F to 140°F (0°C to 40°C)
- Built to withstand a 6.6 ft. (2m) drop

GFCI

No

Yes

Cat. No.

RT110

RT210

• Nominal Voltage: 110/125V AC at 50/60Hz in 3-wire outlet

Height

2-7/8" (73.0 mm)

2-7/8" (73.0 mm)

- Designed to detect the most common wiring problems in standard receptacles
- Cat. No. RT210 works on GFCI outlets and confirms operation of the ground fault

Width

1-7/8" (47.6 mm)

1-7/8" (47.6 mm)





RT210

69127



69133

Depth

1-5/8" (41.3 mm)

1-5/8" (41.3 mm)

- Quickly reveals shorts or broken circuits in all types of electrical devices and controls
- Tests for continuity of circuit with power off
- Bulb in handle glows when circuit is complete (bulb included)
- Pointed 3-3/4" (95 mm) probe gets right to the problem
- Deluxe 4" (102 mm) long handle with removable nylon cap holds replaceable bulb and battery
- 36" (915 mm) test lead with alligator clip
- Uses one AAA battery (not included)
- Proudly built in U.S.A. with global components

Cat. No.	Overall Length	Weight				
69133	43-3/4" (111.3 mm)	0.2 oz. (5.7 g)				
Replacement Part						
69131	replacement bulb for Cat. No. 69133	0.04 oz. (1.1 g)				

Circuit Tester



- Tests circuits rated from 80 to 600 volts AC/DC
- High-visibility neon lamp indicator
- High-impact, sealed 5-11/16" (144 mm) probe on long 24" (610 mm) leads for convenience in testing motors, fuses, relays, switches, etc.
- Resistor between each probe and lead

Cat. No.	Overall Length with Probes	Weight	
69105	35" (889.0 mm)	2.4 oz. (68 g)	

See page 310 for additional information on warnings.



www.kleintools.com

217

 Device for checking live 6-24V, AC or DC circuits 	
---	--

- Tests for shorts in automotive and truck electrical systems, motor field coils, radio and low-voltage circuits, ground circuits of all lamps, wiring, fuses, etc.
- Bulb in handle glows when circuit is complete (bulb included)
- Pointed 3-3/4" (95 mm) probe makes checking easier
- Deluxe 3-1/2" (89 mm) long handle with nylon top holds replaceable bulb
- 36" (915 mm) test lead with alligator clip

CE

Low-Voltage

Weight 2.0 oz. (57 g)

2.0 oz. (57 g)

Tester

Proudly built in U.S.A. with global components

Cat. No.	Overall Length	Weight				
69127	43-1/4" (1098.6 mm)	0.2 oz. (5.7 g)				
Replacement Part						
69130	replacement bulb for Cat. No. 69127	0.01 oz. (0.3g)				

Low-Voltage Twin-Lead Tester

- Tests 5-50 volt, AC or DC circuits and components
- Built-in lamp glows if circuit is live
- Each of the 4-1/2" (114 mm) test leads has an alligator clip on the end
- Handy pocket clip



Cat. No.	Overall Length	Weight
69134	8" (203.2 mm)	0.08 oz. (2.3 g)



4" (102 mm)

IR5


CE FCC

NEW

Specialty Testers

IR5 Dual Laser Infrared Thermometer


- Optical Resolution (Distance-to-spot) is 12:1
- Features include dual-laser targeting, auto-scan, max/min/avg/diff, high/low alarm, backlit display, auto power-off
- Drop protection to 6.6 ft. (2 m)
- Measurement Range: -22° to 752°F (-30° to 400°C)
- Uses one 9-volt battery, with battery life expectancy at 10 hours of continuous use with laser and backlight on
- Includes custom pouch and batteries
- Certified to IEC EN 61326-1:2006, EN608251:1994+A2:2001+A1:2002
- Adjustable emissivity
- Soft-touch, over-mold housing
- For ambient temperatures above freezing, the accuracy is +/- 4° F or +/- 2%; Accuracy below freezing is +/- 4° F plus 0.2 degrees per degree below 32° F



Cat. No).	Batteries	Height	Width	Depth	Weight	
IR5	NEW!	1 x 9V	6-53/64" (173.4 mm)	1-27/32" (46.9 mm)	4-17/32" (115.1 mm)	9.8 oz. (278 g)	

12:1 Dual Laser Infrared Thermometer

- Dual lasers for specific measurement areas
- Tight (12:1) distance-to-spot ratio for accurate target area temperature measurements
- Features a wide temperature measurement range: -76° to 1022°F (-60° to 550°C)
- K-type thermocouple range: -83.2° to 2552°F (-64° to 1400°C)
- Auto-scan and Max / Min / Average / Differential calculations
- Includes a temperature °F/°C button
- Has both a backlit display and worklight
- 6.6 ft. (2 m) drop protection
- Accessories included: case, K-type thermocouple and batteries



Cat. No.	Batteries	Height	Width	Thickness	Weight
IR2000A	2 x AAA	6.76" (171.70 mm)	1.87" (47.49 mm)	1.87" (47 mm)	9.0 oz. (255 g)

See page 310 for additional information on warnings.




www.kleintools.com



Specialty Testers

Video Borescope



Borescope

- Use the borescope to view inaccessible areas
- It features a durable camera snake, a high resolution screen, mirror image and an adjustable LED work light
- IP67: Dustproof and waterproof camera
- Multiple Applications: Electrical, HVAC, Plumbing, Automotive, Aircraft. Use to view inaccessible areas: inside a wall, down the drain, in furnace or vent
- Package contents: Borescope, 17 mm gooseneck camera, Rechargeable lithium ion battery, Mirror camera attachment, Hook camera attachment, Magnet camera attachment, USB data adapter/charger, USB power adapter/ charger, Instruction manual





Cat. No.	Batteries	Height	Width	Depth	Weight
ET510	Lithium-ion	6-17/32" (165.9 mm)	2-27/32" (72.2 mm)	1-35/64" (39.3 mm)	8.1 oz. (230 g)

See page 310 for additional information on warnings.





Test & Measurement Line Accessories

Circuit Breaker Finder Accessory Kit



69411

- For use with ET300 Digital Circuit Breaker Finder refer to page 213
- Light socket adapter for finding the corresponding circuit of a lighting fixture
- Alligator clip adapter enables use of Digital Circuit Breaker Finder on bare wires

Cat. No.	Weight
69411	2.1 oz. (60 g)

Replacement Test Lead Sets

- Safety Rating: Category IV 600V and CAT III 1000V
- Screw-on alligator clips attach to wires and other conductors
- Intended for use as replacement test leads for meters that have standard, banana-type input jacks
- Leads are 41" (1,041 mm) long
- Cat. No. 69410 replacement test-lead set for MM300, MM400, MM600 and MM700
- Cat. No. 69418 replacement test-lead set for CL110, CL210, CL310, CL600, CL700 and CL800
- The leads perform accurately with Klein Tools' meters and other manufacturer's meters

Cat. No.	Overall Length	Weight	
69410	41" (1041.4 mm)	3.2 oz. (91 g)	
69418	41" (1041.4 mm)	3.4 oz. (96 g)	

Test Lead Set

- Each lead has alligator clips attached to both ends
- Multi-purpose tooth pattern for better gripping of wires and test points



Cat. No.	Overall Length	Weight
69128	32" (812.8 mm)	6.4 oz. (181.4 g)



Replacement K-Type Thermocouples

- This UL[®] listed replacement thermocouple (Cat. No. 69028) is for use with Klein Tools multimeters and clamp meters as shown on list below
- Temperature measurement range is 0-250° Celsius
- Leads compatible with and fit lead storage compartments on most Klein meters



Cat. No.	Туре	Multimeter	Clamp Meter	IR Gun	DTL	Weight
69028	K-Type Banana Thermocouple	MM200, MM400, MM600, MM700, MM1000, MM1300, MM2000, MM2300, MM6000	CL200, CL210, CL310, CL330, CL700, CL800 CL1300, CL2300	_	—	0.7 oz. (20 g)
69413	K-Type Thermocouple	—	CL1100, CL2100	IR2000, IR2000A, IR3000	—	0.2 oz. (5.7 g)
69414	DTL K-Type Thermocouple	_	—	—	DTL302, DTL304	0.2 oz. (5.7 g)



See page 310 for additional information on warnings.

www.kleintools.com



Test & Measurement Line Accessories



- IP67: Dustproof and waterproof camera
- Bright LED worklight
- Gooseneck design for greater control and positioning
- Smaller footprint when penetrating walls and panels

Cat. No.	Dimensions	Weight
69450	6 mm x 1 m (0.23" x 3.28')	3.5 oz. (99 g)
69451	6 mm x 2 m (0.23" x 6.56')	5.5 oz. (156 g)



- Extends the reach of 17 mm and 6 mm borescope cameras
- Up to two extensions can be used with 17 mm camera
- without loss of video quality, to 9.9 ft. (3 m)
- Maximum of four extensions plus camera

Cat. No.	Dimensions	Weight
69455	17 mm x 1 m (0.66" x 3.28')	9.3 oz. (264 g)



Gooseneck design for greater control and positioning

Cat. No.	Dimensions	Weight
69454	17 mm x 1 m (0.66" x 3.28')	9.5 oz. (269 g)

Borescope Attachment Tools

• Compatible with 17 mm diameter camera



Cat. No.	Weight	Included
69457	0.4 oz. (11.0 g)	1-5/8" (41.3 mm) Mirror Camera Attachment, 3" (76.2 mm) Hook Camera Attachment, 3-1/4" (82.6 mm) Magnet Camera Attachment

Line Splitter 10x

- Allows the measuring of current draw up to 15A without splitting the load's power cord
- For use with all Klein Tools clamp meters and othe manufacture clamp meters
- · Can be used to perform voltage checks with standard multimeter probes
- Provides 10X measurement mode
- For North American-style outlets only

WARNINGS:

- · Do NOT use with loads greater than 15A.
- Risk of electric shock and burn. Contact with live circuits could result in death or serious injury. · Do not use if line splitter appears damaged. If in doubt, replace line splitter. Do NOT use line
- splitter if wet. For indoors use only.

Cat. No.	Height	Width	Depth	Weight
69409	4-43/64" (118.7 mm)	2-9/32" (57.9 mm)	1" (25.4 mm)	3.9 oz. (111 g)





69409

221

See page 310 for additional information on warnings.





Test & Measurement Line Accessories

Magnetic Hangers

- Durable nylon weave resists wear and tear
- Constructed with powerful rare earth magnets
- Has a secure loop & hook
- Hanger allows the user to safely work hands-free
- Cat. No. 69190 clips securely into back of rubber boot

Cat. No.	Application	For Use With	Weight
69417	Electrician's Multimeters and Select Clamps	MM300, MM400, MM600, MM700, CL600, CL700, CL800	1.1 oz. (31 g)
69190	Electrician's Previous Generation Multimeters	MM1000, MM1300, MM2000, MM2300	1.1 oz. (31 g)



5189



69190

69417

5184

Tradesman Pro[™] Hard Cases

- · Hard shell protects tools, meters, small parts and tech devices
- Soft interior lining
- Durable zipper closure

Cat. No.	Width	Height	Depth	Weight
5184	6-1/2" (165.1 mm)	8-3/4" (222.3 mm)	2-1/4" (57.2 mm)	10.1 oz. (286 g)
5189	5-1/2" (139.7 mm)	10-1/4" (260.4 mm)	2-1/4" (57.2 mm)	10.1 oz. (286 g)

Tradesman Pro[™] Carrying Cases

- Two layers of padding protect even delicate instruments
- · Heavy-duty zipper and rugged PVC coated polyester for durability
- Pockets for quick access and organization
- Cat. No. 69406 has loop with snap closure to attach to belts, bags and backpacks
- Cat. Nos. 69407 and 69408 have sturdy handle with box stitching for secure transportation and convenient hanging
- Cat. Nos. 69406 and 69407 recommended for meters, testers, infrared guns, and small tools
- Cat. No. 69408 recommended for meters, testers, infrared guns, tools, and borescopes

Cat. No.	Pockets	Width	Height	Depth	Weight
69406	1	4-1/2" (114.3 mm)	9-1/4" (235.0 mm)	2-1/4" (57.2 mm)	6.1 oz. (173 g)
69407	2	6" (152.4 mm)	10-1/4" (260.4 mm)	2-1/4" (57.2 mm)	8.5 oz. (240 g)
69408	2	7" (177.8 mm)	10-1/4" (260.4 mm)	2-1/4" (57.2 mm)	10.6 oz. (299 g)

Carrying Case

- Constructed of black 600 Denier Nylon
- Has a heavy-duty PVC zipper and zinc alloy zipper tag
- The case has exceptional resistance to abrasions, punctures and tears
- Easily fits the following Klein Tools test and measurement meters: MM300, MM400, MM600, MM700, CL110, CL210, CL310, CL330, CL600, CL700 and CL800
- Convenient storage for other test and measurement products

Cat. No.	Width	Height	Depth	Weight
69401	4" (101.6 mm)	9-1/4" (235.0 mm)	2-1/4" (57.2 mm)	3.2 oz. (91 g)



69401

See page 310 for additional information on warnings.



www.kleintools.com





High Voltage Testers

Detect a wide range of AC voltage in overhead conductors and cables

Non-Cont Use to check 	nge High Volt tact Tester for the presence of vo nductors or to find faul	oltage in					H
• HIGH range f	or 50V AC to 1.5kV AC for 1.5kV AC to 132kV able carrying case						
	oltage Range ow: 50V AC - 1.5kV AC High	n: 1.5kV AC - 132kV AC	Length 13" (330.2 mm)	Weight 10.6 oz. (299 g)		Visual signal indicates presence of voltage.	
Broad-Ra	ange Non-Col	ntact Tester					
 Use to check conductors o 	for the presence of vo to find faults in cable	bltage in overhead es					Universal Adapter Ir
35kV, 69kV, 1	115kV, 230kV)	C (240V, 4.2kV, 15kV, 25					-
 Includes dura 	able carrying case and	universal/shotgun adap	ter				
					6	-	H
Cat. No.	Voltage Range			Weight			H
Cat. No. HVNCVT-2	Voltage Range up to 230kV AC		260.4 mm)	Weight 1.4 lbs. (0.64 kg)	0		H
HVNCVT-2	up to 230kV AC	e Length 10-25/64" (;	260.4 mm)				H
HVNCVT-2 Broad-Ra • Contact teste		e <u>Length</u> 10-25/64" (; Tester ce of voltage in	260.4 mm)			EIN. ARET DIS LIAGE CONTACT TESTER	H
HVNCVT-2 Broad-Ra • Contact teste overhead cor	up to 230kV AC	e <u>Length</u> 10-25/64" (; Tester ce of voltage in	260.4 mm)		KL	DLS	H
HVNCVT-2 Broad-Ra • Contact teste overhead cor • Includes dura Cat. No.	up to 230kV AC ange Contact or indicates the presend nductors 5kV AC to 36 able carrying case Voltage Range	e <u>Length</u> 10-25/64" (; Tester ce of voltage in kV AC <u>Length</u>		1.4 lbs. (0.64 kg) Weight	K	DLS	H
HVNCVT-2 Broad-Ra • Contact teste overhead cor • Includes dura	up to 230kV AC ange Contact ar indicates the presend nductors 5kV AC to 36 able carrying case	e Length 10-25/64" (; Tester ce of voltage in kV AC		1.4 lbs. (0.64 kg)		DLS	H
HVNCVT-2 Broad-Ra Contact teste overhead cor Includes dura Cat. No. HVCT-1	up to 230kV AC ange Contact or indicates the presend nductors 5kV AC to 36 able carrying case Voltage Range	e Length 10-25/64" (; Tester ce of voltage in kV AC e Length 9.7" (246.38		1.4 lbs. (0.64 kg) Weight	KER	DLS	H
HVNCVT-2 Broad-Ra • Contact teste overhead cor • Includes dura Cat. No. HVCT-1 Fiberglas • Used for chem	up to 230kV AC ange Contact or indicates the presend nductors 5kV AC to 36 able carrying case Voltage Range 5 - 36kV AC SS Telescopin cking voltage up to 1,0	e Length 10-25/64" (; Tester ce of voltage in kV AC e Length 9.7" (246.38 ng Handle		1.4 lbs. (0.64 kg) Weight		DLS	H
HVNCVT-2 Broad-Ra • Contact teste overhead cor • Includes dura Cat. No. HVCT-1 Fiberglas • Used for cher • Connects to f	up to 230kV AC ange Contact or indicates the present nductors 5kV AC to 36 able carrying case Voltage Range 5 - 36kV AC SS Telescopin	e Length 10-25/64" (; Tester ce of voltage in kV AC e Length 9.7" (246.38 ng Handle		1.4 lbs. (0.64 kg) Weight		DLS	H
HVNCVT-2 Broad-Ra • Contact teste overhead cor • Includes dura Cat. No. HVCT-1 Fiberglas • Used for che • Connects to f Contact Teste • Dielectric pol	up to 230kV AC ange Contact ange Contact anductors 5kV AC to 36 able carrying case Voltage Range 5 - 36kV AC SS Telescopin cking voltage up to 1,0 the hot stick end of the er (Cat. No. HVCT-1) le type-tested & rated to	E Length 10-25/64" (; Tester ce of voltage in kV AC E Length 9.7" (246.38 DOOV AC e High-Voltage for 10kV AC		1.4 lbs. (0.64 kg) Weight		DLS	H
HVNCVT-2 Broad-Ra • Contact teste overhead cor • Includes dura Cat. No. HVCT-1 Fiberglas • Used for che • Connects to f Contact Teste • Dielectric pol	up to 230kV AC ange Contact ange Contact anductors 5kV AC to 36 able carrying case Voltage Range 5 - 36kV AC SS Telescopin cking voltage up to 1,0 the hot stick end of the er (Cat. No. HVCT-1)	E Length 10-25/64" (; Tester ce of voltage in kV AC E Length 9.7" (246.38 DOOV AC e High-Voltage for 10kV AC		1.4 lbs. (0.64 kg) Weight		DLS	H





The Klein Tools **AEPJS1** is a powered speaker that provides 5 watts of high-quality sound for smart phones, tablets, computers and other audio devices via a wireless Bluetooth* connection or wired auxiliary input. It answer calls hands-free with the built-in speakerphone and can be magnetically attached to any steel surface, attached to Klein's Lighted Tool Bag (Cat. No. 55431), mounted to a standard 1/4-20 tripod, attached to a lanyard, or simply stood up on any solid, level surface.

TOP, SIDE & FRONT OF UNIT







You Tube

[O]

www.kleintools.com