PRODUCT INFORMATION

EXIT SIGNS

Intended Use Fully assembled single-face manual means of monitoring **EXIT SIGNS** Ideal for applications exit with extra faceplate. system operation. requiring general-purpose Universal (top, end or back) One-year warranty. emergency lighting. mounting with canopy Listings Construction included. UL Listed. Thermoplastic housing. Battery back-up models Dual voltage 120/277VAC. provided with test switch and status indicator for visual and LED illuminated exit features low energy consumption.



ORDERING INFORMATION

For additional product information, visit www.lithonia.com.

DESCRIPTION	VOLTS	AMPS	WATTS	STANDARD CARTON QTY.
Red	120	.03	3.8	6
Red	277	.02	3.8	6
Green	120	.03	3.8	6
Green	277	.02	3.8	6
Red with backup battery	120	.03	3.8	6
Red with backup battery	277	.02	3.8	6
Green with backup battery	120	.03	3.8	6
Green with backup battery	277	.02	3.8	6
	Red Green Green Red with backup battery Red with backup battery Green with backup battery	Red277Green120Green277Red with backup battery120Red with backup battery277Green with backup battery120	Red 277 .02 Green 120 .03 Green 277 .02 Red with backup battery 120 .03 Red with backup battery 277 .02 Green with backup battery 120 .03 Green with backup battery 277 .02	Red 277 .02 3.8 Green 120 .03 3.8 Green 277 .02 3.8 Red with backup battery 120 .03 3.8 Red with backup battery 277 .02 3.8 Green with backup battery 277 .02 3.8 Green with backup battery 120 .03 3.8

PRODUCT INFORMATION



Intended Use Ideal for applications requiring general-purpose emergency lighting.

Construction Thermoplastic housing.

Dual voltage 120/277VAC.

LED illuminated combo sign features low energy consumption.

Drawings are for dimensional detail only and may not represent actual mechanical configuration. Dimensions are shown in inches (centimeters)

7-1/2 (19.1)

1-7/8 (4.8)

unless otherwise noted.

12-1/4 (31.1)

Fully assembled single-face combo comes with optional extra faceplate.

Top or back mounting capabilities. Canopy provided.

Two 5.4W lamps to provide emergency lighting for 90 minutes, included. Highoutput option yields 12W extra capacity.

Provided with test switch and status indicator for visual and manual means of monitoring system operation.

One-year warranty.

Contractor Select Stock

Listings UL Listed.

CONTRACTOR SELEC

light**quick**

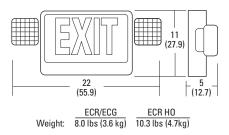
ORDERING INFORMATION

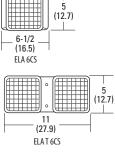
For additional product information, visit www.lithonia.com.

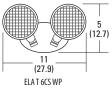
CATALOG NUMBER	DESCRIPTION	VOLTS	AMPS	WATTS ¹	STANDARD CARTON QTY.
ECR M6	Red	120	.1	5.4	6
ECR M6	Red	277	.05	5.4	6
ECG M6	Green	120	.1	5.4	6
ECG M6	Green	277	.05	5.4	6
ECR HO M6	Red, high output	120	.12	5.4	6
ECR HO M6	Red, high output	277	.06	5.4	6

ACCESSORIES								
ORDER SEPARATELY								
CATALOG NUMBER	DESCRIPTION	VOLTS	WATTS ¹	STANDARD CARTON QTY.				
ELA 6CS M12	Single remote head	6	5.4	12				
ELAT 6CS M12	Double remote head	6	5.4	12				
ELA T 6CS WP M12	Double remote head, weather proof	6	5.4	12				

Drawings are for dimensional detail only and may not represent actual mechanical configuration. Dimensions are shown in inches (centimeters) unless otherwise noted.







Notes 1 Per lamp head.